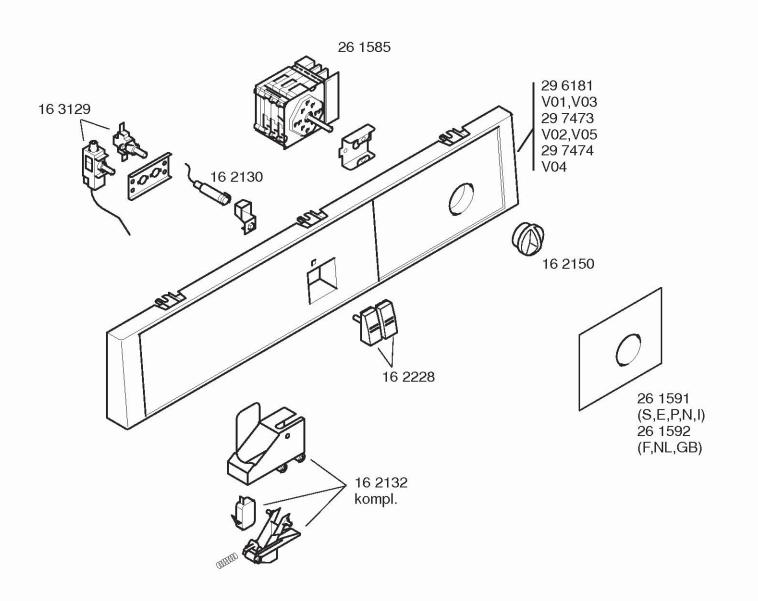
WTA2000-WTA2000AU/01-V01 WTA2000-WTA2000EU/01-V02 WTA2000-WTA2000GB/01-V03 WTA2000-WTA2000IE/01-V04



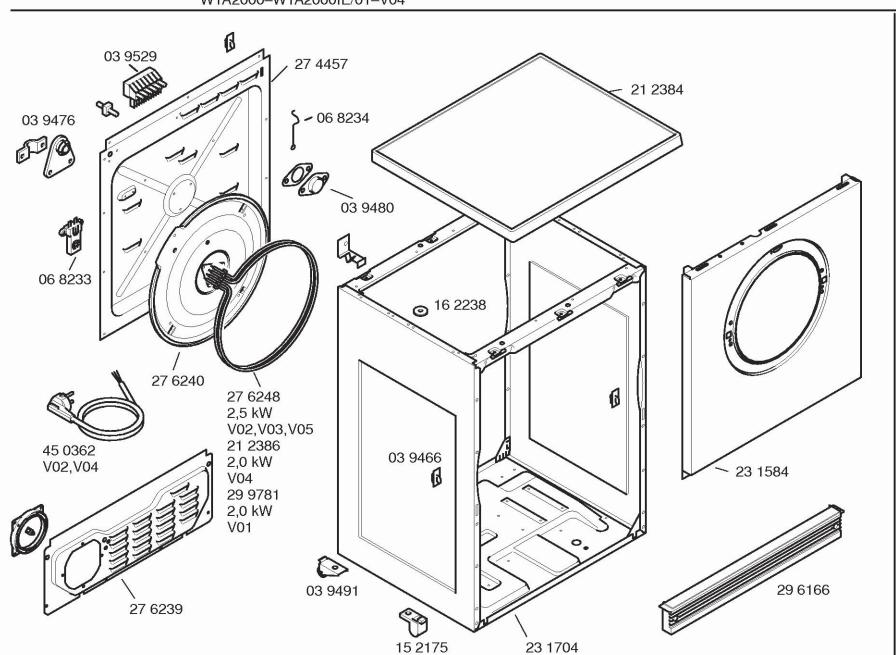
Ident – Nummern – Konstante 3740

Gebrauchsanweisung 51 9268 (D,NL,F,E,GB,I,S,N,P)

Montage- und Aufstellanweisung 51 9269 (D,NL,F,E,GB,I,S,N,P)

Verbindungssatz Wasch-/Trockensäule WTZ1160

WTA2000-WTA2000AU/01-V01 WTA2000-WTA2000EU/01-V02 WTA2000-WTA2000GB/01-V03 WTA2000-WTA2000IE/01-V04

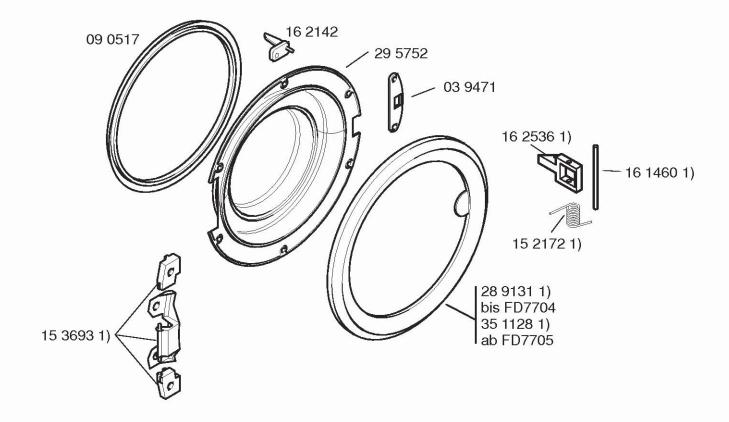


Ident – Nummern – Konstante 3740

WTA2000-WTA2000AU/01-V01 WTA2000-WTA2000EU/01-V02 WTA2000-WTA2000GB/01-V03 WTA2000-WTA2000IE/01-V04

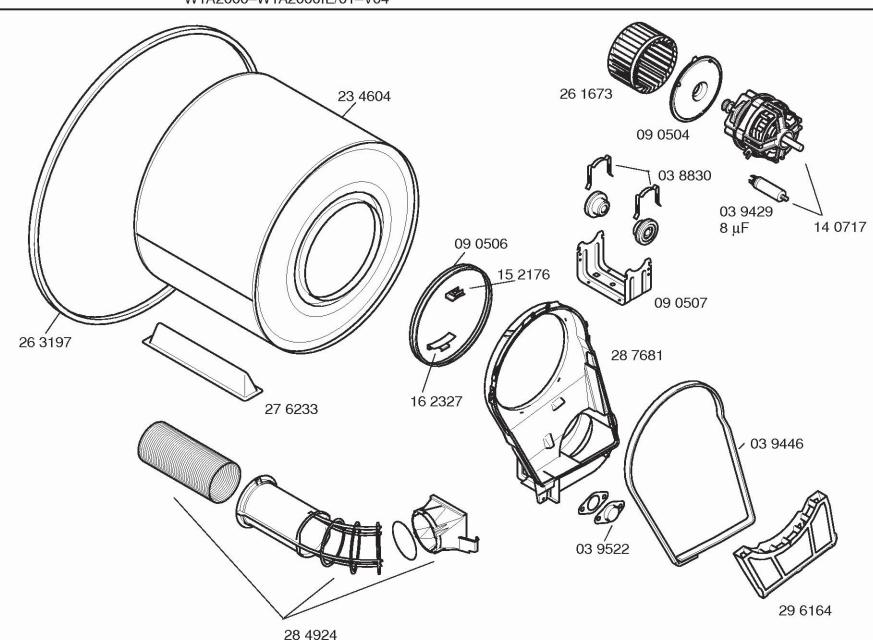
Ident – Nummern – Konstante 3740

1) 28 8987 kompl. bis FD7704 35 1126 kompl. ab FD7705



WTA2000-WTA2000AU/01-V01 WTA2000-WTA2000EU/01-V02 WTA2000-WTA2000GB/01-V03 WTA2000-WTA2000IE/01-V04

kompl.



Ident – Nummern – Konstante 3740